DATA AVAILABLE



USA

U.S. Census and American Community Survey microdata from 1850 to the present.



CPS

Current Population Survey microdata including basic monthly surveys and supplements from 1962 to the present.



World's largest collection of census microdata covering nearly 100 countries, contemporary and historical.



TIME USE

U.S. and international time use data for 1965 to the present.



NHGIS

Tabular U.S. Census data and GIS boundary files from 1790 to the present.



GLOBAL HEALTH

Health survey data Data on the for Africa and science and Asia, including harmonized data collections for DHS and PMA.



engineering workforce in the U.S. from 1993 to the present.



TFRRA

HEALTH SURVEYS

Health survey data Integrated from the National data on population Health Interview Survey and the Medical Expenditure Panel Survey.

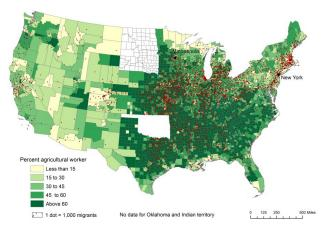
data on population and the environment from 1960 to the present.



U.S. Census and American Community Survey microdata from 1850 to the present.



MIGRATION



INTERNAL MIGRATION & AGRICULTURE IN THE UNITED STATES, 1880



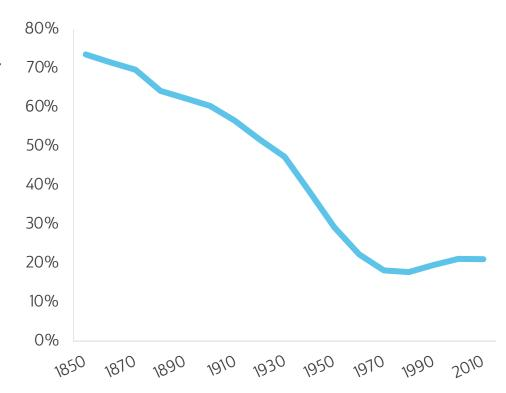
PIONEER FAMILY IN NEBRASKA, 1886





MULTIGENERATIONAL FAMILIES

PERCENTAGE OF PERSONS AGED 65+ RESIDING IN MULTIGENERATIONAL FAMILIES

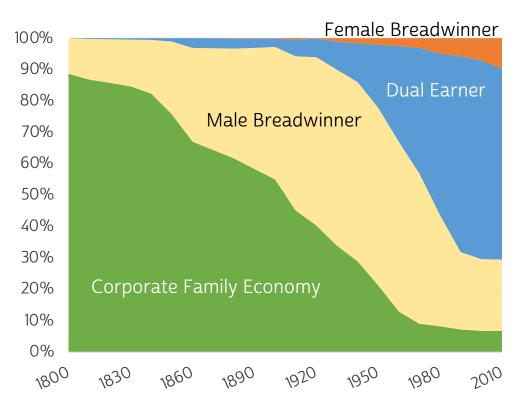






FAMILY ECONOMIES

U.S. COUPLES AGED 18-64





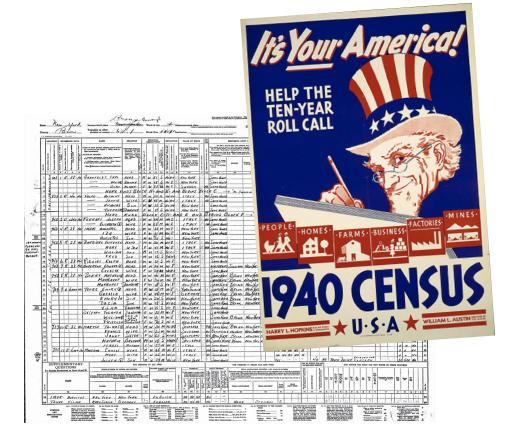


FULL COUNT CENSUS MICRODATA

U.S. population, 1790 - 1940

- 700+ million individual records covering 1850 -1940
- Household records covering 1790-1840
- Data available from usa.ipums.org
- Restricted version available with data agreement

Collaboration of IPUMS, Ancestry.com, and FamilySearch.







IPUMS MLP

- IPUMS multi-generational linking panel (MLP) links individuals and households across census years
- Current release includes 165+ million links between 1900 and 1940
- Future release will extend back to 1850 and include

more linkages

Elbert Family Example 1930 to 1940



-								
	namefrst	namelast	birthyr	bpl	race	sex	age	
-								
	SIMON	ELBERT	1887	1700	100	1	43	
	ANNA	ELBERT	1886	1700	100	2	44	
	LUELLA	ELBERT	1916	1900	100	2	14	
	ALMA	ELBERT	1917	1900	100	2	13	
	LEONARD	ELBERT	1919	1900	100	1	11	
-								
	LOLETTA	ELBERT	1923	1900	100	2	7	
	GERALD	ELBERT	1926	1900	100	1	4	
	EDMUND	ELBERT	1928	1900	100	1	2	
	RAYMOND	ELBERT	1903	1900	100	1	27	

age	sex	race	bpl	birthyr	namelast	namefrst
53 54 23 21	1 2 2 1	100 100 100 100	1700 1700 1900 1900	1887 1886 1917 1919	ELBERT ELBERT ELBERT ELBERT FLBERT	SIMON ANNA D ALMA C LEONARD M COLETTA M
14	1	100	1900 1900 1900	1926 1928	ELBERT ELBERT	DARREL C EDMOND S

-	- Elinabeth	danahter			X	7	W	2	S		0
1	Elbert Simon		41,000	R	400	m.	W	43	m	23	(
T	anna	Wife-H			X	7	w	44	m	24	L
	- Luella	daughter			X	n	w	14	5		L
	- alma	daughter			X	7	w	13	S		8
1	- Leonard	Son			X	m	w	11	5		١
1	Loletta	Laughter			X	7	W	7	3		L
-	- Gerald	Son			X	h	w	4	2		0
	- 8 drawns	Son			x	m	w	2	5		-
	- Raymond	nephew			X	m	W	27	5		4

/ Zishard H	son	Y	Δ.	W	Z.	5	Ł
Wellert Simon @	head	0	M	w	53	M	l
1- anna DO	wil.	1	E	w	54	M	ŀ
1 - ulma C	daughte	V	F	W	23	5	ŀ
_ Leanard m	son	V	m	W	21	S	ł
- Colitta m	dangeter	W	P	W	12	S	ł
- Darrel C'	son	2	DI	W	14	S	ŀ
- Edmond &	son	V	WI	W	12	S	l
al Gil D D D . C.	P 4	0			-1	IIA	Ĺ

DATA AVAILABLE



USA

U.S. Census and American Community Survey microdata from 1850 to the present.



CPS

Current Population Survey microdata including basic monthly surveys and supplements from 1962 to the present.



World's largest collection of census microdata covering nearly 100 countries, contemporary and historical.



TIME USE

U.S. and international time use data for 1965 to the present.



NHGIS

Tabular U.S. Census data and GIS boundary files from 1790 to the present.



GLOBAL HEALTH

Health survey data Data on the for Africa and science and Asia, including harmonized data collections for DHS and PMA.



engineering workforce in the U.S. from 1993 to the present.



TFRRA

HEALTH SURVEYS

Health survey data Integrated from the National data on population Health Interview Survey and the Medical Expenditure Panel Survey.

data on population and the environment from 1960 to the present.

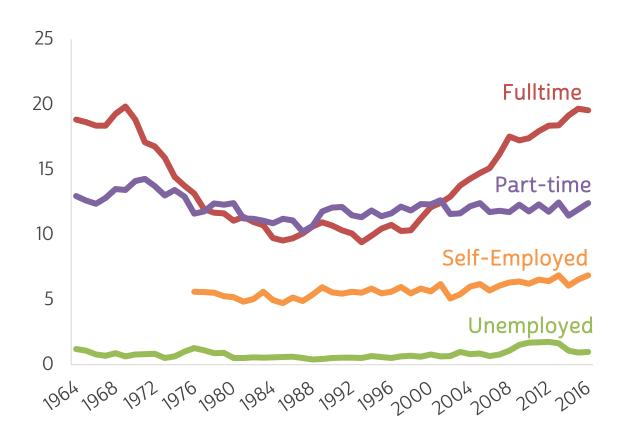
IPUMS CPS

Current Population Survey microdata including basic monthly surveys and supplements from 1962 to the present.



WORK & AGING

PERCENT OF PERSONS BY LABOR FORCE STATUS, AGED 65-74

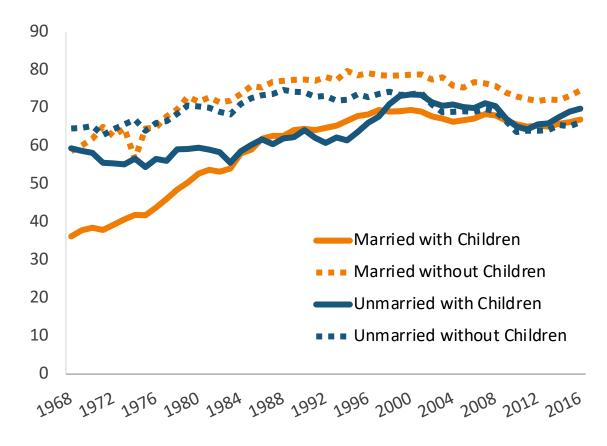


IPUMS.ORG



PERCENT OF WOMEN EMPLOYED BY MARITAL STATUS AND PARENTAL **STATUS**

CPS ASEC

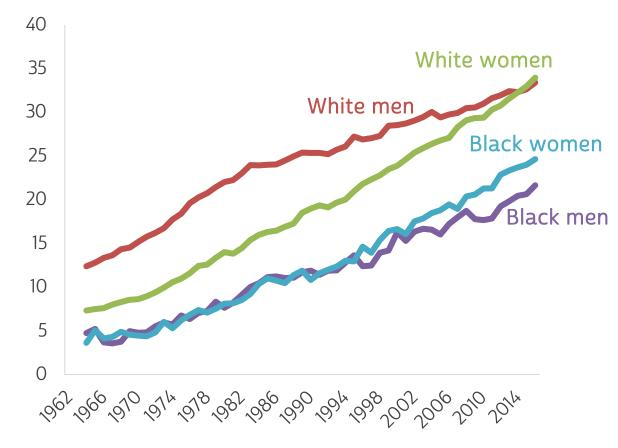






EDUCATIONAL ATTAINMENT BY RACE

PERCENT WITH BACHELOR'S DEGREE OR MORE, AGED 26+





DATA AVAILABLE



USA

U.S. Census and American Community Survey microdata from 1850 to the present.



CPS

Current Population Survey microdata including basic monthly surveys and supplements from 1962 to the present.



World's largest collection of census microdata covering nearly 100 countries, contemporary and historical.



TIME USE

U.S. and international time use data for 1965 to the present.



NHGIS

Tabular U.S. Census data and GIS boundary files from 1790 to the present.



GLOBAL HEALTH

Health survey data Data on the for Africa and science and Asia, including harmonized data collections for DHS and PMA.



engineering workforce in the U.S. from 1993 to the present.



TFRRA

HEALTH SURVEYS

Health survey data Integrated from the National data on population Health Interview Survey and the Medical Expenditure Panel Survey.

data on population and the environment from 1960 to the present.



Census microdata covering 98 countries from 1960 to the present, as well as historical NAPP microdata from the 19th and early 20th centuries.



DATA PRESERVATION



KHARTOUM, CBS-SUDAN

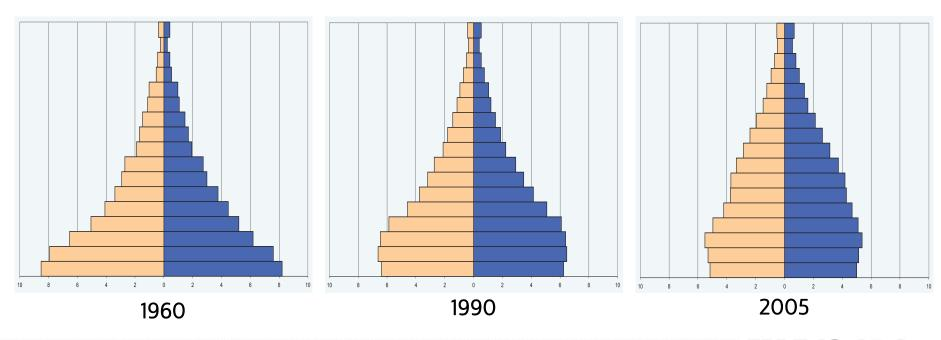


DHAKA, BANGLADESH BUREAU OF STATISTICS





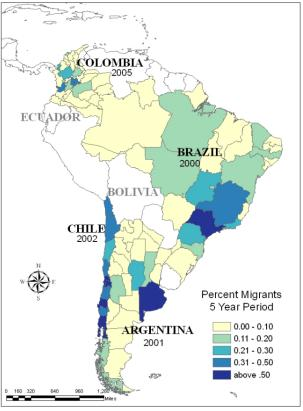
AGE PYRAMIDS IN MEXICO



IPUMS.ORG



SOUTH AMERICA MIGRATION RATES

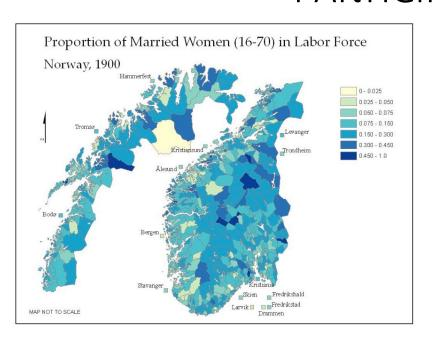


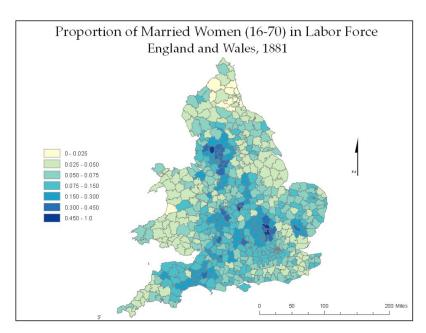
NOTE: IPUMSI has data for Bolivia and Ecuador but no corresponding GIS files





MARRIED WOMEN'S LABOR FORCE PARTICIPATION







DATA AVAILABLE



USA

U.S. Census and American Community Survey microdata from 1850 to the present.



CPS

Current Population Survey microdata including basic monthly surveys and supplements from 1962 to the present.



INTERNATIONAL

World's largest collection of census microdata covering nearly 100 countries, contemporary and historical.



TIME USE

U.S. and international time use data for 1965 to the present.



NHGIS

Tabular U.S. Census data and GIS boundary files from 1790 to the present.



GLOBAL HEALTH

Health survey data Data on the for Africa and science and Asia, including harmonized data collections for DHS and PMA.



HIGHER ED

engineering workforce in the U.S. from 1993 to the present.



HEALTH SURVEYS TERRA

Health survey data Integrated from the National data on population Health Interview Survey and the Medićal Expenditure Panel Survey.

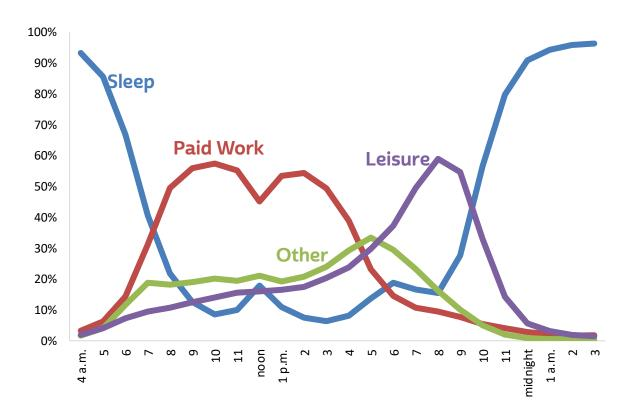
data on population and the environment from 1960 to the present.



U.S. and international time use data for 1965 to the present.

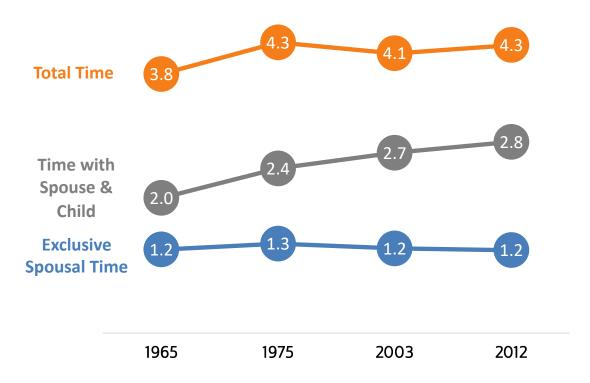


WEEKDAY TIME USE





COUPLES SHARED TIME





DATA AVAILABLE



USA

U.S. Census and American Community Survey microdata from 1850 to the present.



CPS

Current Population Survey microdata including basic monthly surveys and supplements from 1962 to the present.



World's largest collection of census microdata covering nearly 100 countries, contemporary and historical.



TIME USE

U.S. and international time use data for 1965 to the present.



NHGIS

Tabular U.S. Census data and GIS boundary files from 1790 to the present.



GLOBAL HEALTH

Health survey data Data on the for Africa and science and Asia, including harmonized data collections for DHS and PMA.



engineering workforce in the U.S. from 1993 to the present.



TFRRA

Health survey data Integrated from the National data on population Health Interview Survey and the Medical Expenditure Panel Survey.

data on population and the environment from 1960 to the present.

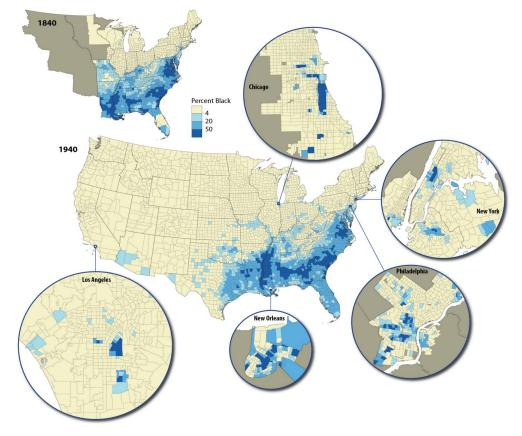


Tabular U.S. Census data and GIS boundary files from 1790 to the present.



STATE & COUNTY DATA, 1790-PRESENT

CENSUS TRACT DATA, 1910-PRESENT

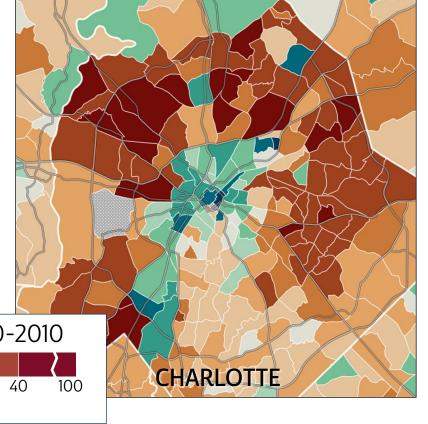


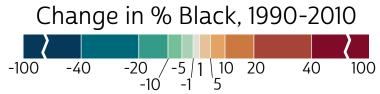
IPUMS.ORG



GEOGRAPHICALLY STANDARDIZED DATA

HIGH QUALITY 1990 & 2000 ESTIMATES FOR 2010 TRACTS



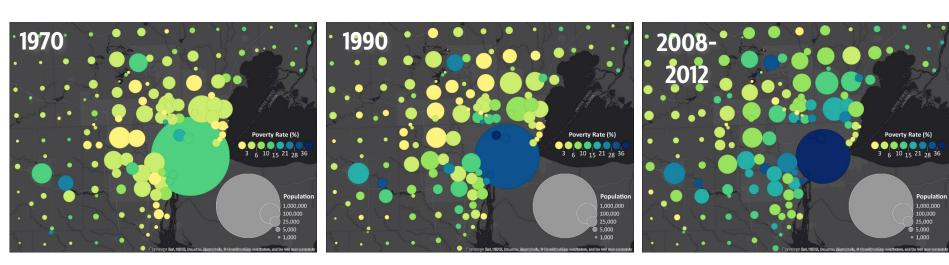






TIME SERIES TABLES

SUMMARY DATA LINKED ACROSS TIME WITH CONSISTENT CODES AND CATEGORIES



DETROIT AREA POVERTY RATES BY COUNTY SUBDIVISION



DATA AVAILABLE



USA

U.S. Census and American Community Survey microdata from 1850 to the present.



CPS

Current Population Survey microdata including basic monthly surveys and supplements from 1962 to the present.



World's largest collection of census microdata covering nearly 100 countries, contemporary and historical.



TIME USE

U.S. and international time use data for 1965 to the present.



NHGIS

Tabular U.S. Census data and GIS boundary files from 1790 to the present.



GLOBAL HEALTH

Health survey data Data on the for Africa and science and Asia, including harmonized data collections for DHS and PMA.



engineering workforce in the U.S. from 1993 to the present.



TFRRA

Health survey data Integrated from the National data on population Health Interview Survey and the Medical Expenditure Panel Survey.

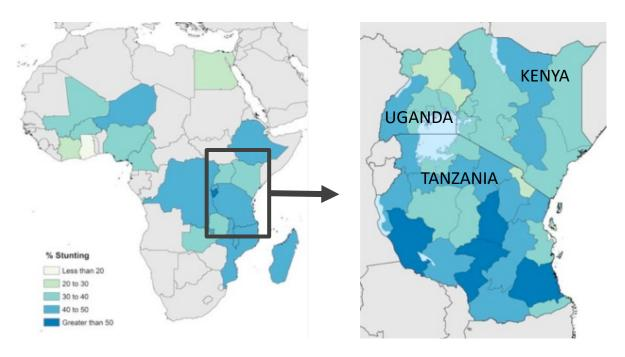
data on population and the environment from 1960 to the present.



Health survey data for Africa and Asia, including harmonized data collections for **DHS** and **PMA**.



INTERNATIONAL HEALTH DATA

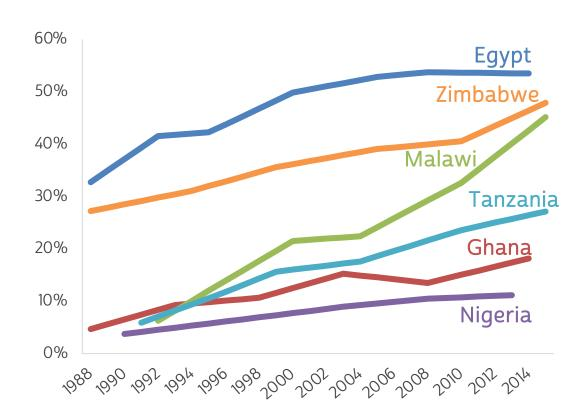






CONTRACEPTIVE USE

PERCENT OF WOMEN AGE 15-49 USING MODERN CONTRACEPTION

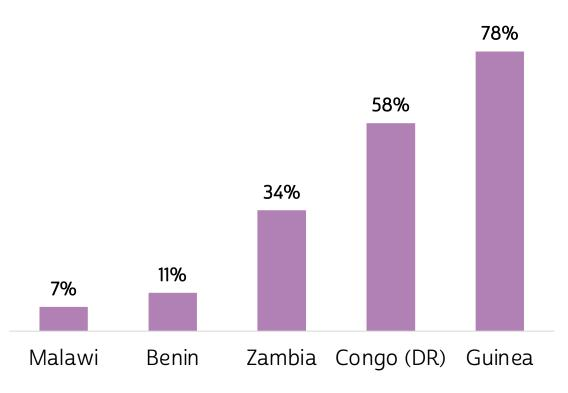






FAMILY VIOLENCE

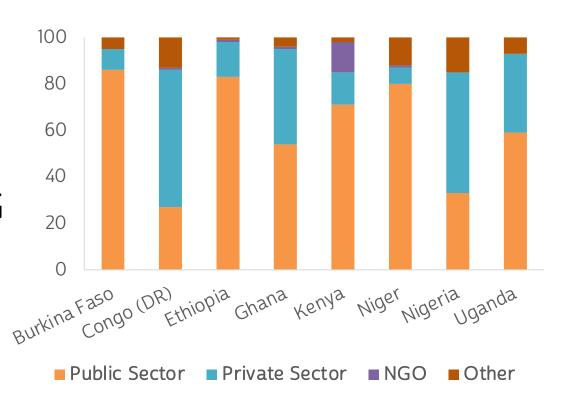
PERCENT OF WOMEN WHO
BELIEVE A HUSBAND IS
JUSTIFIED IN BEATING HIS WIFE
IF SHE DISAGREES WITH HIM







SOURCE OF CURRENT OR MOST RECENT FAMILY PLANNING METHOD





DATA AVAILABLE



USA

U.S. Census and American Community Survey microdata from 1850 to the present.



CPS

Current Population Survey microdata including basic monthly surveys and supplements from 1962 to the present.



INTERNATIONAL

World's largest collection of census microdata covering nearly 100 countries. contemporary and historical.



TIME USE

U.S. and international time use data for 1965 to the present.



NHGIS

Tabular U.S. Census data and GIS boundary files from 1790 to the present.



GLOBAL HEALTH

Health survey data Data on the for Africa and science and Asia, including harmonized data collections for DHS and PMA.



HIGHER ED

science and engineering workforce in the U.S. from 1993 to the present.



TERRA HEALTH SURVEYS

Health survey data Integrated from the National data on por Health Interview Survey and the Medical Expenditure Panel Survey.

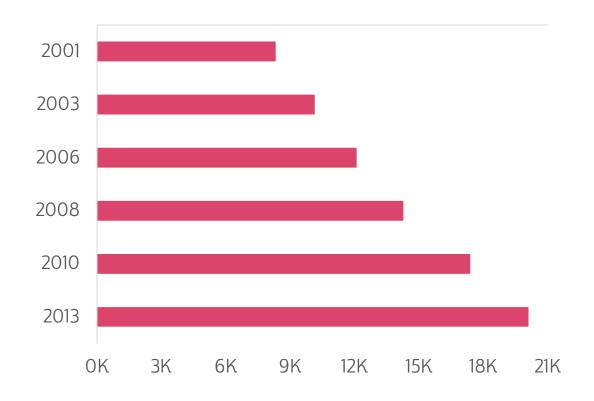
data on population and the environment from 1960 to the present.



Data on the science and engineering workforce in the U.S. from 1993 to the present.



U.S. FEMALE ENGINEERING PHD HOLDERS

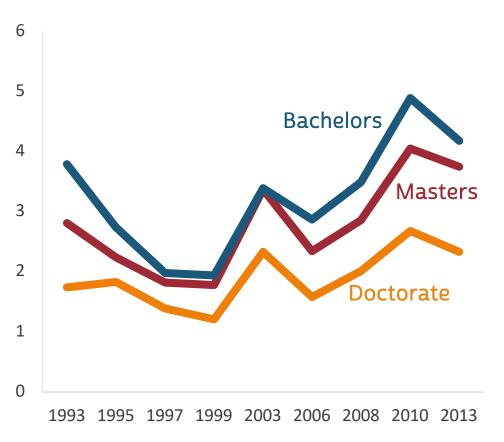


IPUMS.ORG



UNEMPLOYMENT AND HIGHER EDUCATION

UNEMPLOYMENT RATE AMONG SCIENTISTS AND ENGINEERS







USA

U.S. Census and American Community Survey microdata from 1850 to the present.



CPS

Current Population Survey microdata including basic monthly surveys and supplements from 1962 to the present.



World's largest collection of census microdata covering nearly 100 countries, contemporary and historical.



TIME USE

U.S. and international time use data for 1965 to the present.



NHGIS

Tabular U.S. Census data and GIS boundary files from 1790 to the present.



GLOBAL HEALTH

Health survey data Data on the for Africa and science and Asia, including harmonized data collections for DHS and PMA.



engineering workforce in the U.S. from 1993 to the present.



TFRRA

HEALTH SURVEYS

Health survey data Integrated from the National data on population Health Interview Survey and the Medical Expenditure Panel Survey.

IPUMS HEALTH SURVEYS

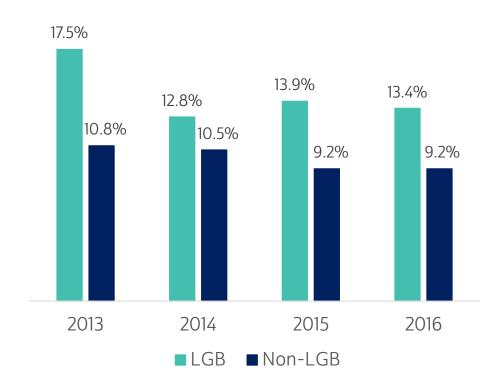
Health survey data from the National Health Interview Survey and the Medical Expenditure Panel Survey.



FOOD INSECURITY & SEXUAL ORIENTATION

FOOD INSECURITY AMONG FAMILIES WITH AT LEAST ONE LESBIAN, GAY, OR BISEXUAL FAMILY MEMBER

IPUMS NHIS



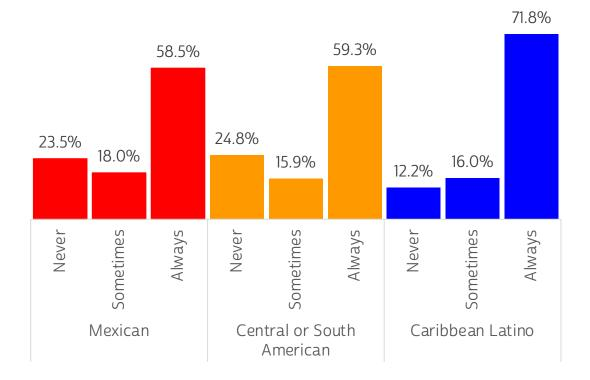




INSURANCE COVERAGE

COVERAGE CONTINUITY BY SELECTED LATINO GROUPS

IPUMS MEPS



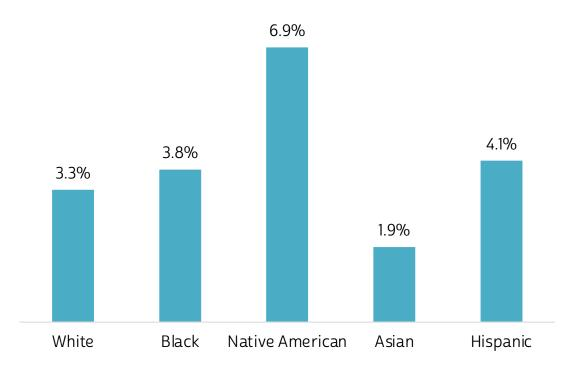




MENTAL HEALTH

POPULATION
PREVALENCE OF SEVERE
MENTAL ILLNESS
(K6 SCORE > 12) BY RACE

IPUMS NHIS







USA

U.S. Census and American Community Survey microdata from 1850 to the present.



CPS

Current Population Survey microdata including basic monthly surveys and supplements from 1962 to the present.



INTERNATIONAL

World's largest collection of census microdata covering nearly 100 countries, contemporary and historical.



TIME USE

U.S. and international time use data for 1965 to the present.



NHGIS

Tabular U.S. Census data and GIS boundary files from 1790 to the present.



GLOBAL HEALTH

Health survey data Data on the for Africa and science and Asia, including harmonized data collections for DHS and PMA.



HIGHER ED

engineering workforce in the U.S. from 1993 to the present.



HEALTH SURVEYS TERRA

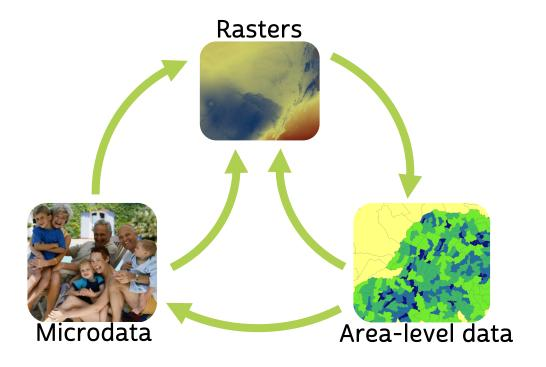
Health survey data Integrated from the National data on population Health Interview Survey and the Medićal Expenditure Panel Survey.



Integrated data on population and the environment from 1960 to the present.

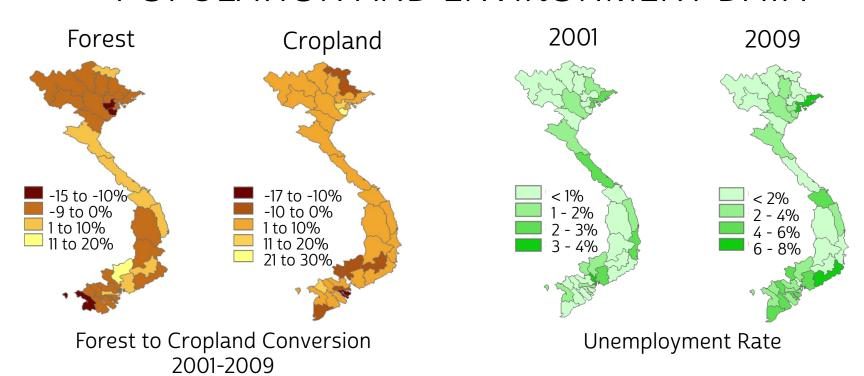


GLOBAL DATA INTEGRATION



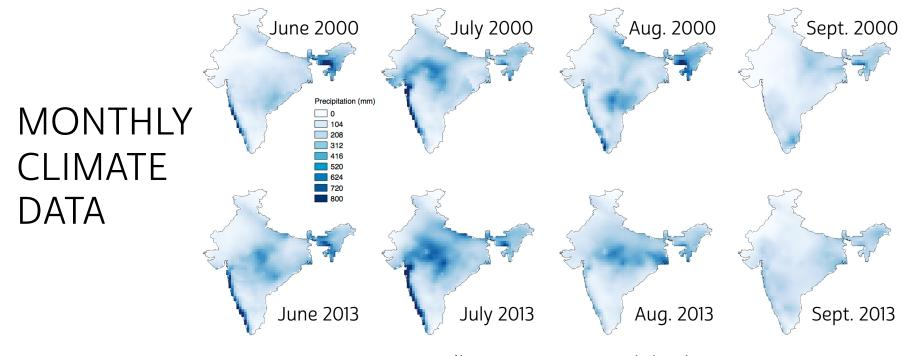


POPULATION AND ENVIRONMENT DATA









Indian Monsoon Precipitation

IPUMS.ORG



USA

U.S. Census and American Community Survey microdata from 1850 to the present.



CPS

Current Population Survey microdata including basic monthly surveys and supplements from 1962 to the present.



World's largest collection of census microdata covering nearly 100 countries, contemporary and historical.



TIME USE

U.S. and international time use data for 1965 to the present.



NHGIS

Tabular U.S. Census data and GIS boundary files from 1790 to the present.



GLOBAL HEALTH

Health survey data Data on the for Africa and science and Asia, including harmonized data collections for DHS and PMA.



engineering workforce in the U.S. from 1993 to the present.



TFRRA

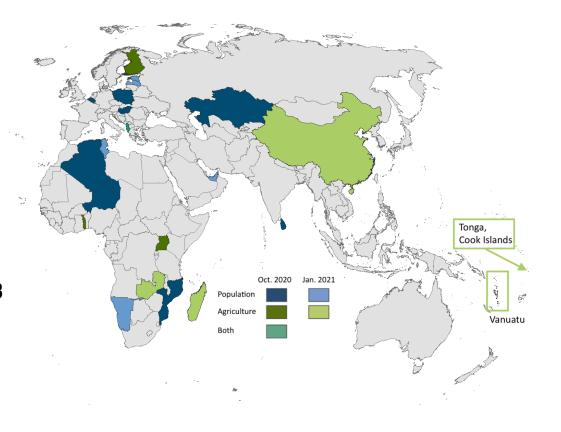
HEALTH SURVEYS

Health survey data Integrated from the National data on population Health Interview Survey and the Medical Expenditure Panel Survey.



INTRODUCING IPUMS IHGIS

- Tabular data from population & housing and agricultural censuses
- Currently includes 270 tables from 13 datasets
- Over 30,000 data tables from 132 countries in our processing pipeline







USA

U.S. Census and American Community Survey microdata from 1850 to the present.



CPS

Current Population Survey microdata including basic monthly surveys and supplements from 1962 to the present.



World's largest collection of census microdata covering nearly 100 countries, contemporary and historical.



TIME USE

U.S. and international time use data for 1965 to the present.



NHGIS

Tabular U.S. Census data and GIS boundary files from 1790 to the present.



GLOBAL HEALTH

Health survey data Data on the for Africa and science and Asia, including harmonized data collections for DHS and PMA.



engineering workforce in the U.S. from 1993 to the present.



HEALTH SURVEYS TFRRA

Health survey data Integrated from the National data on population Health Interview Survey and the Medical Expenditure Panel Survey.